

Welcome to the School of Health Professions and Science and

CONGRATULATIONS on your acceptance to the highly competitive Nursing Programs!

Acceptance Checklist - Nursing Programs Registered and Licensed Practical Nursing Fall 2025

This Acceptance Checklist is designed to provide a timeline for completion of the essential program admission requirements.

It is important that you read through the entire checklist and note the due dates listed on the Table of Contents associated with each requirement so that you do not miss any deadlines.

If you intend to accept the offer of admission to the Nursing Program, it is critically important that you begin the process for obtaining the required PA Criminal Background Check, FBI, and Child Abuse Clearances immediately. **These documents require time for agency processing and early action on your part will ensure you meet the firm deadlines listed within this documentation and are eligible to register for NURS 101.**

Due to time constraints, the Verification of Residency Form, Photo ID, and background checks should be done as soon as you receive your acceptance packet.

No prior background clearances will be accepted. This pertains to every student, past and current. Acceptance is conditional upon receipt of all three background clearances (see enclosure for further explanation).

<u>Failure to complete all items on the checklist by due dates listed may result in the inability to begin the Nursing Program.</u>

Best wishes for much success as you start your journey down this rewarding career path!

PLEASE PRINT ONE-SIDED

<u>Timeline for Completion of Requirements - Page 1</u>

BEGIN IMMEDIATELY

<u>Orienta</u>	ations
	If you are a new NCC student, please complete the mandatory NCC onboarding, advising, and registration
	orientation (Parts 1 and 2) at https://www.northampton.edu/admissions/enrollment-checklist.html .
	Watch the prerecorded Health Professions Orientation at https://www.northampton.edu/education-and-
	<u>training/programs/health-professions-resources.html</u> which contains information on several important
	topics.
	Mark your calendars for the mandatory Nursing Program Orientation to be held on Tuesday, May 13th
	from 2:00 p.m 4:30 p.m. at the Bethlehem Campus, Kopecek Hall, Lipkin Theatre.
	Mark your calendars for the mandatory Hospital Orientation Session (see Section Q).
Nursing	g Support
	Read the enclosed letter from your Nursing Support Specialist, Margery Lafferty.
Verifica	ation of Residency and Photo ID
	Complete the Verification of Residency Form (see Section A) listing the past two (2) consecutive years of
	residency. If you have not lived in Pennsylvania for two (2) consecutive years, you will need to obtain the PA
	Department of Aging FBI Background Clearance (see Section G below).
	Your State-issued Driver's License or Photo ID. (see Section B) must match the current address listed on your
	Verification of Residency Form. If it does not, we will need a Change of Address card with your current
	address.
Dl	
Васкег	ound Clearances
	Read Background Check Review and Positive Criminal History Review Processes (see Section C) to follow
	procedures for obtaining clearances and actions required if you have a previous record. Acceptance into the
	program is conditional upon receipt of these clearances , and approval by the Health Professions Review Committee and Clinical Facilities, if applicable. <i>You will answer YES or NO to this question on myRecordTracker</i>
	and upload the letter of explanation, if applicable.
	Submit online request for PA Criminal Background Check <i>(see Section D).</i>
	Register (pre-enroll) for fingerprint-based FBI Background Clearance through PA Department of Human
	Services (Service Code 1KG 756) and schedule time to get fingerprinted <i>(see Section E)</i> . Submit online application for PA Child Abuse History Clearance <i>(see Section F)</i> .
	If you have not lived in Pennsylvania for two (2) consecutive years, register for fingerprint-based FBI
	Background Clearance through PA Department of Aging (Service Code 1KG 8RJ) and schedule time to get fingerprinted (see Section G).
	Read, sign, and date the Felony Disclosure Form (see Section H), Student Release of Information Form for
	Clinical Sites (see Section I), and Medical Marijuana Policy (see Section J). These will be uploaded to
	myRecordTracker.
BLS Cla	<u>.ss</u>
	Register for BLS-Basic Life Support for <u>Healthcare Providers</u> if you do not have that certification. NCC
_	accepts American Heart Association BLS and courses are available at NCC. To register online, go to
	http://www.northampton.edu/cpr; scroll to bottom of page and click on Basic Life Support for Healthcare
	Providers. This certificate is also available through the American Heart Association at
	www.americanheart.org. Online BLS courses will NOT be accepted (see Section L). Classes fill quickly.
	Schedule early to meet course requirement deadlines Certificate must indicate "provider status"

<u>Timeline for Completion of Requirements - Page 2</u>

Physical Exam
Schedule an appointment for a physical and any required testing. Pay special attention to time sensitive tests
(such as TB) listed on the health form (see Section P: Health Requirements).
Complete page 1 of the Health Form and take the form to your appointment (<i>Health Form is included in Continue B</i>). We saw the same through th
Section P). Your Medical Provider must complete and sign the remaining pages.
Complete the OSHA Questionnaire (see Section M) and take this form to the appointment for your physical. Your Medical Provider must clear you to be fit tested for an N95 respirator face mask for clinical rotation. <i>You</i>
will upload the signed Fit Test Clearance Form to myRecordTracker.
will aproductive signed the test of curance form to mynecoral racker.
<u>Financial Aid</u>
Apply for financial aid at https://www.northampton.edu/admissions/tuitionfinancial-aid-
scholarships/financial-aid.htm (if needed).
<u>Childcare</u>
Apply to NCC Children's Center (if needed) https://www.northampton.edu/student-experience-and-
<u>support/childrens-centers</u>
May 13, 2025* - MANDATORY NURSING PROGRAM ORIENTATION
May 15, 2025 - MANDATORT NORSING FROGRAM ORIENTATION
Attend mandatory Nursing Orientation on Tuesday, May 13th at 2:00 p.m 4:30 p.m. at
the Bethlehem Campus, Kopecek Hall, Lipkin Theatre.
Important course information, departmental policies, and procedures as well as course registration information will be covered at these sessions. Attendance is mandatory .
registration information will be covered at these sessions. Attenuance is manuatory.
W 4F 000F
May 15, 2025 College to attend Mandatows Nagaina Dragger Orientation will regult in concellation of your acceptance to the
Failure to attend Mandatory Nursing Program Orientation will result in cancellation of your acceptance to the NCC Nursing Program unless previous arrangements are made with the Director of Nursing.
Set up your myRecordTracker® account from the email you received at your NCC email address from
myrecordtracker@verticalscreen.com. Please check your spam folder if you do not see this email in your
inbox. (See attached Section T: Certiphi Screening MyRecordTracker® Student Guide) Be sure to upload
documentation in correct sections in myRecordTracker®. Compliance includes obtaining documentation,
uploading to myRecordTracker®, and documentation approval by Nursing Department or NCC Health Center.
Register for NURS 101 online if you have submitted the required background check documents as listed
above: PA Criminal Record Check, FBI Background Check, and PA Child Abuse Clearance (Sections D, E, F -
and G, if applicable) and are eligible for registration. You will not be eligible to register until all your
background checks are uploaded into myRecordTracker® and verified by the Nursing Department.
D-M26 2025
By May 26, 2025
Upload your completed Verification of Residency Form to myRecordTracker® indicating whether you have
lived in Pennsylvania for the past two (2) consecutive years <i>(see Section A)</i> . Upload your current State-issued Driver's License or Photo ID to myRecordTracker® <i>(see Section B)</i> .
Upload your Pennsylvania State, FBI (DHS), and Child Abuse clearances to your myRecordTracker® account
(Sections D, E, and F). Positive background checks will require review and may delay registration (refer
to Section C).
Upload your FBI through the Department of Aging (Service Code 1KG 8RJ) if you have not lived in
Pennsylvania for the past two (2) consecutive years (Section G) to your myRecordTracker® account.

<u>Timeline for Completion of Requirements - Page 3</u>

<mark>By May 26, 2025</mark> <i>Continued</i>
Sign, date, and upload the Felony Disclosure form. (Section H).
Sign, date, and upload the Student Release of Information Form for Clinical Sites <i>(Section I).</i>
Sign, date, and upload the NCC Healthcare Professions Medical Marijuana Policy <i>(Section G).</i>
Complete the Health Network Employee Identification Badge requirement by answering YES and listing your
employer or answering NO <i>(Section K)</i> .
Obtain an NCC Student ID by completing the online form at https://www.northampton.edu/ncc-id.htm .
Order uniforms <i>(Section S)</i> .
uly 2025
Attend one of the Hospital Orientation Seminars. <i>(Section R)</i> .
<mark>By July 31, 2025</mark>
Upload a copy of your certification in Basic Life Support (BLS) for Healthcare Providers to myRecordTracker [®]
(Section L).
Upload completed OSHA Form/Fit Test Medical Clearance <i>(Section M)</i> to your myRecordTracker® account.
Upload current health insurance card (front & back) to myRecordTracker® (Section 0).
Upload completed Health Form (Section P) and supporting documentation (lab reports and immunization
records) to your myRecordTracker® account.
Please use 1/1/2099 as the expiration date for all requirements in myRecordTracker®
No. 2007
August 1, 2025
Buy books at NCC bookstore or online at https://www.bkstr.com/northamptonccstore/home . Financial Aid for books is available in August. Please check with the bookstore for dates at 610-861-5322.
Upload completed N95 Fit Test Certificate to your myRecordTracker® account <i>(Section N)</i> .
opload completed N73 Fit Test certificate to your mynecold fracker account (Section N).
<u>August 23,2025</u>
Begin Nursing 101. Failure to complete all requirements listed in the "Table of Contents" will result in the
inability to begin the Nursing course which includes attending class, lab, and clinical.

***IMPORTANT - PLEASE NOTE ***

- The <u>Nursing Department</u> reviews background clearances, BLS certification, and all signed forms and documentation on myRecordTracker[®]. Verification is <u>not</u> immediate. Please be assured that the documentation will be reviewed as soon as possible.
- The <u>Health Center</u> reviews all health-related documents, along with the health insurance card. Please call **610-861-5365** if you have questions related to your health form. **Verification is** not immediate. Please be assured that the documentation will be reviewed as soon as possible.
- It is your responsibility to upload all the background checks by the due date listed. Always keep a copy for your records.
- Failure to comply with the established deadlines for document submission will result in cancellation of your acceptance.

TABLE OF CONTENTS

SECTION	REQUIREMENTS AND IMPORTANT INFORMATION	DUE DATE
Section A	Verification of Residency Form	Read Immediately
Section B	State-Issued Driver's License or Photo Identification	By 5/26/2025
Section C	Background Check and Criminal History Review Process	Read Immediately
Section D	PA State Police Background Check (PATCH) Instructions	By 5/26/2025
Section E	FBI Background Clearance Instructions (DHS)	By 5/26/2025
Section F	Child Abuse Clearance Instructions	By 5/26/2025
Section G	FBI Background Clearance Instructions (Aging)	By 5/26/2025
Section H	Felony Disclosure Form	By 5/26/2025
Section I	Student Release Of Information Form for Clinical Sites	By 5/26/2025
Section J	Medical Marijuana Policy	By 5/26/2025
Section K	Health Network Employee Verification	By 5/26/2025
Section L	Basic Life Support For Healthcare Providers (BLS)	By 7/31/2025
Section M	OSHA Questionnaire / Fit Test Scheduling	Bring Form to Physical Exam & Upload Clearance
Section N	Fit Test Certificate	8/1/2025
Section O	Proof of Health Insurance (Both sides of card.)	By 7/31/2025
Section P	Student Health Requirements and Health Form	By 7/31/2025
Section Q	Urine Drug Screening Requirements	TBD
Section R	Hospital Orientation And Paperwork Seminar	7/21 Pocono 7/22 Bethlehem
Section S	Nursing Uniforms	By 5/26/2025
Section T	myRecordTracker® Instructions	By 5/15/2025



IMPORTANT PHONE NUMBERS

Nursing Department 610-861-5376

Health and Wellness Center 610-861-5365

Bethlehem Campus

Admissions Office	610-861-5500
Bookstore	610-861-5322
Bursar's Office	610-861-5407
Children's Center	610-861-5477
Disability Services	610-861-5342
Financial Aid	610-861-5510
Housing/Student Life	610-861-5324
Records/Registration Office	610-861-5494

Pocono Campus

Admissions Office	570-369-1801
Bookstore	570-369-1830
Children's Center	570-369-1860
Disability Services	570-369-1910
Enrollment Office	570-369-1800
Student Life	570-369-1850

NORTHAMPTON COMMUNITY COLLEGE

Nursing Support Services



Dear Newly Accepted NCC Nursing Student:

Nursing Support Services is happy to welcome you to Northampton Community College's nursing programs.

As the academic support service dedicated to our nursing students, we look forward to serving you and collaborating with you as you begin your educational pursuits in nursing. Academic support services are available on both our Bethlehem and Pocono campuses to every nursing student enrolled in the nursing programs.

This is an exciting time for all of us! Your nursing education will transform your life. It is our hope that you find a community here that challenges, inspires and supports you while you take on this role as student learner in nursing.

The nursing faculty is committed to creating unique and compelling learning opportunities as you advance within NCC's nursing programs. You will be challenged in an integrated way to become an independent thinker and problem solver.

Toward that end, Nursing Support Services makes a personal investment in you, and is ready and positioned to stand shoulder-to-shoulder with you – to help you successfully progress with your nursing education from the beginning days to your final ones. We pledge to listen and mediate with pointed interventions that will serve you well as you learn and transform into competent and safe beginning healthcare practitioners.

The bar is set high, the healthcare profession demands efforts that reflect only the highest work ethic, as do the patients and communities we serve.

Nursing Support Services will meet and greet you in person at the mandatory Nursing Program Orientation on Tuesday, May 13, 2025, at 2:00 PM, in Kopecek Hall, Lipkin Theatre. At this time, you will be given a tailored-made prescription to read, sign, and file reflective of your ATI TEAS Assessment. This document will offer you a list of interventions to put into action immediately fueling your academic success.

Nursing Support Services wishes you the very best in the days, weeks, and months ahead.

Warmest Regards,

Margery M. Lafferty
Margery M Lafferty BSN, RN
Nursing Support Specialist



NORTHAMPTON COMMUNITY COLLEGE

Date:	_	ass Start Date:	
Student Name:			
Last	First		Middle
Current Address:			
	Street Address		
City	State		Zip Code
I lived at the above Pennsylvania add	ress for two (2) consecutive	years or more.	
I lived in Pennsylvania for two (2) con	nsecutive years or more at m	ny current address and prev	ious addresses listed below:
1. Prior Address:			
	Street Address		
	City	State	Zip Code
I lived at this address from _		until	
_	MM/DD/YYYY		DD/YYYY
2. Prior Address:	Street Address		
	50, 600 Mai 600		
	City	State	Zip Code
I lived at this address from _		until	DD/YYYY
	MM/DD/YYYY	MM/L	DD/YYYY
I have NOT lived in Pennsylvania for t Background Clearance through Idente			bmit a PA Department of Aging F
By submitting this form, I certify all the in subject to the penalties of 18 Pa. C.S. §490			nd correct. I make this declaration
Signature:		Date:	
	For NCC Staff U	se Only	
I am the Authorized NCC Representat comparison with an official State-issu		eted form and verified the a	pplicant's current residency by
I have verified the applicant's residen	cy for the past two (2) conse	ecutive years or more.	
PA Department of Agin	g FBI clearance needed:	☐ Yes ☐ ☐	N/A
Authorized NCC Representative:			

PHOTO IDENTIFICATION REQUIREMENTS

The address listed on your State-issued Driver's License or Photo ID must match the current address listed on your Verification of Residency Form (Section A). If it does not, please obtain a Change of Address card. This information is needed so you can determine whether or not you need to obtain a PA Department of Aging FBI Background Clearance which is required if you have not lived in Pennsylvania for the past two (2) consecutive years. Thank you!

State-issued Driver's License



State-issued Identification Card



PennDOT Change of Address Website

https://www.dmv.pa.gov/Driver-Services/Name-Address-Changes/Pages/Changing-Your-Address.aspx



IMPORTANT BACKGROUND CHECK REVIEW PROCESS INFORMATION

A Pennsylvania State Police Criminal History Report, FBI Criminal History Record Report, and Pennsylvania Child Abuse History Clearance must be completed by all Health Professions students by the deadline noted within this Acceptance Checklist in order to comply with clinical facility requirements. Acceptance is considered conditional until the criminal background check requirement is met. The timeline is established to allow adequate time for the Health Professions Review Committee to review the report and make a recommendation to the Program Director regarding full acceptance into the program. Acceptance will be rescinded if the documents are not received by the deadline.

Students with three (3) reports reflecting "no record" (no convictions) can consider themselves fully accepted.

If there is a positive record, entry into clinical education will be dependent on the decision of the Health Professions Review Committee after the **background clearances**, **including the RAP sheet**, together with a written, detailed explanation are uploaded to myRecordTracker® (See Section B). Upon receipt of the statement and clearances, the Health Professions Review Committee will review the reports and make a recommendation to the Program Director regarding the student's acceptance into the program. Students will be notified of their status within three (3) days of the committee's review. The student may appeal the decision in writing to the Vice President for Academic Affairs (VPAA) within five (5) working days of notification receipt. The decision of the VPAA is final. The records related to the criminal background process for students will be secured in the Dean's office.

Clinical agencies have the right to deny access to any student with a criminal record based on that site's own criteria. In the event that a student is denied clinical placement based on their criminal record, their acceptance may be rescinded.

Students are required to obtain new clearances annually for the duration of their program (this applies to all three background clearances), per the clinical agencies.



IMPORTANT

POSITIVE CRIMINAL HISTORY REVIEW INFORMATION

If you have a positive background check, a letter with the information described below must be uploaded to myRecordTracker®, along with your background check results, providing further information on the convictions and non-convictions that appeared on your record. It is important for us to gain as much information as possible about these charges to fairly evaluate your acceptance into the program. To that end, we request that you submit, in writing to the program director, the following information:

- 1. Date of conviction
- 2. Exact location
- 3. Offense(s)
- 4. How did you plead?
- 5. What was the outcome/sentencing?
- 6. Are you still on probation?
- 7. Provide details surrounding the offense(s) with your version of what happened.

In addition to your written statement, please provide all documentation you may possess that relates to the above record(s). Inability to comply with this request may result in dismissal from the program.

Should you have any questions, please contact Thomas Warren Rush, Nursing Program Director at trush@northampton.edu.

Submitting a Request for PA Criminal History Record Check (PATCH)

A Pennsylvania Criminal Background Check is required of all students enrolled in NCC Health Professions Programs. To obtain your record follow the steps below:

- 1. Go to https://epatch.pa.gov/home.
- 2. Select the **Submit a New Record Check** option. **Do NOT use the gold box titled "New Record Check (Volunteers only)" option.**
- 3. Read the **Terms and Conditions** surrounding use of the system in order to proceed with record check request submission. Click on **Accept**.
- 4. Complete the **Personal Information** form.
 - a. Select **Other** from the drop-down list as **Reason for Request**.
 - b. Name, address and telephone number are required fields.
- 5. Click **Next** and the screen will display the personal details entered in the last step. Review details and click the **Proceed** button.
- 6. Complete the **Record Check Request Form**.
 - a. Name, Social Security Number, Date of Birth, Sex, & Race.
 - b. List all aliases and/or Maiden Names.
 - c. Click Enter this Request
- 7. Confirm the **Record Check Request Review** and click on **Submit**. The charge is **\$22.00** per request.
- 8. Complete the **Credit Card Information** form. PATCH accepts Visa, Discover, Master Card, and American Express. Required information:
 - a. Name and address
 - b. Credit Card Type and Credit Card Number
 - c. Card Verification Method (CVM) number
 - d. Expiration Date
- 9. Click **Next** once the form has been completed.
- 10. PATCH will display the credit card information entered in the last step. Review the details. Click **Back** if any of the information needs to be changed. Otherwise, click **Submit**.
- 11. At this point, PATCH will charge the credit card entered for the amount shown. Once the submit button is clicked, this transaction will be processed. <u>This cannot be undone</u>.
- 12. PATCH will display a summary listing of the Record Check Results.
 - a. Details on the record check result can be reviewed by clicking on your name.
 - b. Click on the Invoice Number in the Record.
 - c. Check Details page to access a printable invoice.
 - d. Click on blue link titled **Certification Form** in the Record. This will bring up the record with the State seal. **Please print multiple copies, as you may need this for employment or licensure purposes.**
- 13. PATCH report will either show:
 - a. *No Record* status if there are no records found for the request, *or*
 - b. **Request Under Review**. A "Request Under Review" response **does not** necessarily indicate a criminal record. If this occurs, log on to the website daily to check status. You will <u>not</u> be notified when the results are updated. Once the results are in, follow Step 12d. above to access and print the report, including the RAP sheet if the response indicates a criminal record.
- 14. Upload your PATCH Clearance results to your student account at https://www.myrecordtracker.com.
- 15. **IF YOUR CLEARANCE COMES BACK WITH A RECORD,** you must submit the **original**, including the <u>accompanying Rap Sheet</u>, together with a <u>letter of explanation</u> of the charges to the Program Director, since there are additional steps that must be taken for clinical approval. Be sure to keep a copy for your records, which may be needed for future employment or volunteer opportunities.

Submitting a Request for an FBI Criminal Background Clearance (DHS)

The NCC Health Professions Programs require Federal Bureau of Investigation (FBI) criminal background checks on all students. The fingerprint-based background check is a multiple-step process. Please complete the following steps of the process promptly to assure you meet the firm deadline for submitting results. Please be advised that failure to comply with this requirement by the established deadline will result in cancellation of your acceptance and/or removal from the Health Professions Program.

1. **Registration:** The applicant must register prior to going to the fingerprint site. Walk in service is allowed but all applicants are required to complete pre-enrollment in the new Universal Enrollment system. Pre-enrollment can be completed online or over the phone. The registration website is available online 24 hours/day, seven days per week at https://uenroll.identogo.com. Telephonic registration is available at 1-844-321-2101 Monday through Friday, 8:00 a.m. to 6:00 p.m. EST. During the pre-enrollment process, all demographic data for the applicant is collected (name, address, etc.) along with notices about identification requirements and other important information.

When registering online, an applicant must use the appropriate agency specific Service Code to ensure they are processed for the correct agency and/or applicant type. Using the correct service code ensures the background check is submitted for the correct purpose.

Enter Service Code: 1KG 756

Northampton Community College 2. Employer:

For Fowler Campus, enter:

For Main or Pocono Campuses, enter: 3835 Green Pond Road, Bethlehem, PA 18020 511 E. Third Street, Bethlehem, PA 18015

- 3. Applicants who register under IdentoGO for fingerprints can receive their results electronically. This opportunity applies to results with no record. During the registration process you will be asked for an email address, and you will be asked to create a security question and a security answer. It is very important that once you create your security question and answer that you retain this information. Three (3) unsuccessful logins will prevent you from retrieving your results. This information cannot be reset.
- 4. **Payment:** The applicant will pay a fee of \$24.95 for the fingerprint service and to secure an official copy of the Criminal History Record. Major Credit Cards as well as Money orders or cashier's checks payable to MorphoTrust will be accepted on site for those applicants who are required to pay individually. No cash transactions or personal checks are allowed.
- 5. **Fingerprint Locations:** After registration, the applicant proceeds to the fingerprint site of their choice for fingerprinting. The location of the fingerprint sites and days and hours of operation for each site are posted on IDEMIA's website at https://uenroll.identogo.com. The location of fingerprint sites may change over time; applicants are encouraged to confirm the site location nearest to their location.

LOCATION	DAYS	HOURS			
HELLERTOWN					
IdentoGO					
1866 Leithsville Road	Monday – Friday	09:00 AM - 05:00 PM			
Creekside Marketplace	Saturday	09:00 AM - 01:00 PM			
Hellertown, PA 18055-2505	-				
AL	ALLENTOWN				
IdentoGO					
1382 Hanover Avenue	Monday – Friday	09:00 AM - 12:00 PM			
Allentown Commons Plaza		and			
Allentown, PA 18109-2019		12:30 PM - 04:30 PM			

LOCATION	DAYS	HOURS			
EAST STROUDSBURG					
IdentoGO					
5224 Milford Road	Monday – Friday	09:30 AM - 06:30 PM			
Suite 155	Saturday	09:30 AM - 02:30 PM			
East Stroudsburg, PA 18302-9671					

6. **Fingerprinting**: At the fingerprint site, the Enrollment Agent (EA) manages the fingerprint collection process. The fingerprint transaction begins when the EA reviews the applicant's qualified State or Federal photo ID before processing the applicant's transaction. A list of approved ID types may be found on the IDEMIA website at https://uenroll.identogo.com. **Applicants will not be processed if they cannot produce an acceptable photo ID.** After the identity of the applicant has been established, all ten fingers are scanned to complete the process. The entire fingerprint capture process should take no more than three to five minutes.

ACCEPTABLE DOCUMENTS

- Canadian Commercial Driver's License (CDL)
- ➤ Commercial Driver's License issued by a State or outlying possession of the U.S.
- Department of Defense Common Access Card
- ➤ Driver's License PERMIT issued by a State or outlying possession of the U.S.
- > Driver's License issued by a State or outlying possession of the U.S.
- Employment Authorization Card/Document (I-766) with Photo
- > Enhanced Tribal Card (ETC)
- Foreign Driver's License (Mexico and Canada Only)
- > Foreign Passport
- Merchant Mariner Document (MMD)
- > Military Dependent's Card
- Military ID Card
- Passport Book or Card
- Permanent Resident Card / Green Card (I-551)
- Photo ID Waiver for Minors
- > State ID Card (or outlying possession of the U.S.) with a seal or logo from State or State Agency
- Uniformed Services Identification Card (Form DD-1172-2)
- Visa
- 7. Shortly after your fingerprints have been taken and a result can be provided, you will receive an email. You will be advised to click on the link within the email and enter your security question and answer. If you lock yourself out of your security question and answer, your result will be mailed by US Mail. Current Mailing timelines take 7 to 10 business days to reach the intended destination.

When you do access your result, it is important that you be able to download it, save it and print it for future needs. There will be no second access to this electronic result.

If any result has a record associated with it, those results will not be electronically available and can only be mailed by US Mail. Current Mailing timelines take 7 to 10 business days to reach the intended destination.

- 8. Upload results of your FBI Clearance **PRIOR TO THE DUE DATE** given to your student account at https://www.myrecordtracker.com.
- 9. Once uploaded, check with your Program Director to determine if you are required to submit the **original** document to the College as part of fulfilling your clinical requirement.
- 10. **IF YOUR CLEARANCE COMES BACK WITH A RECORD,** you are **REQUIRED** to submit the **original** to the Program Director, including the <u>accompanying Rap Sheet</u>, together with a <u>letter of explanation</u> of the charges. Please contact the Program Director immediately if you feel there is something that will come up on your background clearance since there are additional steps that must be taken for clinical approval. Be sure to keep a copy for your records, which may be needed for future employment or volunteer opportunities.

Submitting a Request for Child Abuse Clearance

A Child Abuse History Clearance is required of all NCC Health Professions students. **Applications are submitted online, but it may still take several weeks to receive the results.**

Please note: Failure to follow the instructions below may cause a considerable delay in the processing of your application and could affect your ability to meet the deadline for submitting results. Please be advised that failure to comply with this requirement by the established deadline will result in cancellation of your acceptance and/or removal from the Health Professions Program.

- 1. Please go to the **PA Child Welfare Information Solution Portal** at https://www.compass.state.pa.us/CWIS.
- 2. Select "**Create Individual Account**" and follow the instructions to create a Keystone ID account. You will be asked to provide some personal information and answer security questions.
 - a. Creation of your Keystone ID will prompt their system to send you two e-mails. One will contain confirmation of your recently created Keystone ID and the other will provide you with a temporary password.
 - b. Go back to the Child Welfare Portal website at https://www.compass.state.pa.us/CWIS and choose the "Individual Login." Choose "Access my Clearance". Read "Learn More" and scroll down to "continue" to login.
 - c. Login by using your Keystone ID using the temporary password copied and pasted from the email sent to you.
 - d. Once logged in, the system will require you to immediately change the password. Set permanent password and click "**Submit**". The website will then tell you to click on "**Close Window**" button.
 - e. Login again to your application with your Keystone ID and newly created personal password.

3. My Child Welfare Account Terms & Conditions

- a. Choose to accept the Terms & Conditions and click "Next."
- b. On the "My PA Child Abuse History Clearances" screen choose "Create Clearance Application."

4. Getting Started

- A. Scroll to bottom and select "Begin". Complete the Application in full.
- a. Complete the following sections: Application Purpose, Application Info, Current Address, Previous Address, Household Members, & Application Summary. (The form asks for all previous names, addresses, and household members since 1975). This information must be provided to the best of your knowledge and belief
- b. The last part consists of the following sections: eSignature and Application Payment.

5. **Application Purpose**

a. Select "School Employee Not Governed by Public School Code."

6. Payment

- A. Finish completing application process. Payment of \$13.00 is required at time of request. Debit or credit cards will be accepted. If the system gives you the option to print the results out immediately as well as have one sent to you in the mail, please choose both options.
- 7. Upload results of your Child Abuse Clearance to your student account at https://www.myrecordtracker.com. Keep a copy for your records.
- 8. **IF YOUR CLEARANCE COMES BACK WITH A RECORD,** you are **REQUIRED** to submit the **original** to the Program Director, including the <u>accompanying Rap Sheet</u>, together with a <u>letter of explanation</u> of the charges. Please contact the Program Director immediately if you feel there is something that will come up on your background clearance since there are additional steps that must be taken for clinical approval. Be sure to keep a copy for your records, which may be needed for future employment or volunteer opportunities.

Section G

Submitting a Request for an FBI PA Department of Aging Clearance

If you have not lived in Pennsylvania for the past two (2) consecutive years, you are required to obtain an FBI through the Pennsylvania Department of Aging. Please follow the instructions listed below:

1. **Registration:** The applicant must register prior to going to the fingerprint site. Walk in service is allowed but all applicants are required to complete pre-enrollment in the new Universal Enrollment system. Pre-enrollment can be completed online or over the phone. The registration website is available online 24 hours/day, seven days per week at https://uenroll.identogo.com. Telephonic registration is available at 1-844-321-2101 Monday through Friday, 8:00 a.m. to 6:00 p.m. EST. During the pre-enrollment process, all demographic data for the applicant is collected (name, address, etc.) along with notices about identification requirements and other important information.

When registering online, an applicant must use the appropriate agency specific Service Code to ensure they are processed for the correct agency and/or applicant type. Using the correct service code ensures the background check is submitted for the correct purpose.

Enter Service Code: 1KG 8RJ

2. Employer:

Northampton Community College

For Main or Pocono Campuses, enter: 3835 Green Pond Road, Bethlehem, PA 18020 For Fowler Campus, enter: 511 E. Third Street, Bethlehem, PA 18015

- 3. Applicants who register under IdentoGO for fingerprints can receive their results electronically. This opportunity applies to results with no record. During the registration process you will be asked for an email address, and you will be asked to create a security question and a security answer. It is very important that once you create your security question and answer that you retain this information. Three (3) unsuccessful logins will prevent you from retrieving your results. This information cannot be reset.
- 4. **Payment:** The applicant will pay a fee of **\$26.20** for the fingerprint service and to secure an official copy of the Criminal History Record. Major Credit Cards as well as Money orders or cashier's checks payable to **MorphoTrust** will be accepted on site for those applicants who are required to pay individually. **No cash transactions or personal checks are allowed.**
- 5. **Fingerprint Locations:** After registration, the applicant proceeds to the fingerprint site of their choice for fingerprinting. The location of the fingerprint sites and days and hours of operation for each site are posted on IDEMIA's website at https://uenroll.identogo.com. The location of fingerprint sites may change over time; applicants are encouraged to confirm the site location nearest to their location.

LOCATION	DAYS	HOURS				
HELLERTOWN						
1866 Leithsville Road	Monday – Friday	09:00 AM - 05:00 PM				
Creekside Marketplace	Saturday	09:00 AM - 01:00 PM				
Hellertown, PA 18055-2505						
Al	LLENTOWN					
1382 Hanover Avenue	Monday – Friday	09:00 AM - 12:00 PM				
Allentown Commons Plaza		and				
Allentown, PA 18109-2019		12:30 PM - 04:30 PM				
LOCATION	DAYS	HOURS				
EAST STROUDSBURG						
5224 Milford Road	Monday – Friday	09:30 AM - 06:30 PM				
Suite 155	Saturday	09:30 AM - 02:30 PM				
East Stroudsburg, PA 18302-9671						

6. **Fingerprinting**: At the fingerprint site, the Enrollment Agent (EA) manages the fingerprint collection process. The fingerprint transaction begins when the EA reviews the applicant's qualified State or Federal photo ID before processing the applicant's transaction. A list of approved ID types may be found on the IDEMIA website at https://uenroll.identogo.com. **Applicants will not be processed if they cannot produce an acceptable photo ID.** After the identity of the applicant has been established, all ten fingers are scanned to complete the process. The entire fingerprint capture process should take no more than three to five minutes.

ACCEPTABLE DOCUMENTS

- Canadian Commercial Driver's License (CDL)
- Commercial Driver's License issued by a State or outlying possession of the U.S.
- Department of Defense Common Access Card
- Driver's License PERMIT issued by a State or outlying possession of the U.S.
- Driver's License issued by a State or outlying possession of the U.S.
- Employment Authorization Card/Document (I-766) with Photo
- Enhanced Tribal Card (ETC)
- Foreign Driver's License (Mexico and Canada Only)
- Foreign Passport
- Merchant Mariner Document (MMD)
- Military Dependent's Card
- Military ID Card
- Passport Book or Card
- Permanent Resident Card / Green Card (I-551)
- Photo ID Waiver for Minors
- State ID Card (or outlying possession of the U.S.) with a seal or logo from State or State Agency
- Uniformed Services Identification Card (Form DD-1172-2)
- Visa
- 7. **ALL OUT-OF-STATE RESIDENTS, PLEASE NOTE:** if you enter your zip code and find there is no fingerprinting location in your own State, you can create an appointment and select the option to have local law enforcement do a physical fingerprinting. which can then be sent by mail to IdentoGO. This takes a little extra time (6-8 weeks), but it should not cause a significant delay in your application. **(You will need 2 cards: one for Dept. of Human Services and one for PA Dept. of Aging.)**
- 8. Shortly after your fingerprints have been taken and a result can be provided, you will receive an email. You will be advised to click on the link within the email and enter your security question and answer. If you lock yourself out of your security question and answer, your result will be mailed by US Mail. Current Mailing timelines take 7 to 10 business days to reach the intended destination.
- 9. When you do access your result, it is important that you are able to download it, save it and print it for future needs. There will be no second access to this electronic result.
- 10. **If any result has a record associated with it, those results will not be electronically available and can only be mailed by US Mail**. Current Mailing timelines take 7 to 10 business days to reach the intended destination.
- 11. Upload results of your FBI Aging Clearance **PRIOR TO THE DUE DATE** given to your student account at https://www.myrecordtracker.com.
- 12. Once uploaded, check with your Program Director to determine if you are required to submit the **original** document to the College as part of fulfilling your clinical requirement.
- 13. **IF YOUR CLEARANCE COMES BACK WITH A RECORD,** you are **REQUIRED** to submit the **original** to the Program Director, including the **accompanying Rap Sheet**, together with a **letter of explanation** of the charges. Please contact the Program Director immediately if you feel there is something that will come up on your background clearance since there are additional steps that must be taken for clinical approval. Be sure to keep a copy for your records, which may be needed for future employment or volunteer opportunities.

FELONY DISCLOSURE FORM

Section H

FELONY DISCLOSURE FORM

The following information is very important for RN and LPN students. Although this does not affect students until they complete their education and apply for licensure, the Northampton Community College Nursing Department requires proof (by your signature) that you were notified of this law prior to starting the program. Please read this information carefully, sign and upload to **myRecordTracker**®.

Act 1985-109 and Act 1985-110, known as the Professional Nursing Law and Practical Nursing Law of the Laws of Pennsylvania, declares the following:

"...The Board shall not issue a license or certificate to an applicant who has been convicted of a felonious act prohibited by the act of April 14, 1972 (P.L. 233, No. 64), known as "The Controlled Substance, Drug, Device and Cosmetic Act" or convicted of a felony relating to a controlled substance in a court of law of the United States or any other state, territory or country unless:

- 1. at least ten (10) years have elapsed from the date of conviction;
- 2. the applicant satisfactorily demonstrates to the Board that she/he has made significant progress in personal rehabilitation since the conviction such that licensure of the applicant should not be expected to create a substantial risk of harm to the health and safety of patients or the public or a substantial risk of criminal violations; and
- 3. the applicant otherwise satisfies the qualifications contained in or authorized by this act.

As used in this section, the term "convicted" shall include a judgment, an admission of guilt or a plea of nolo contendere. An applicant's statement on the application declaring the absence of a conviction shall be deemed satisfactory evidence of a non-conviction, unless the board has some evidence to the contrary."

Your signature indicates that you have read and understand the above excerpts from the Professional and Practical Nurse Laws known as Acts 1985-109 and 1985-110.

Signature	
Print Name	



Student Release of Information Form For Health Professions Clinical Sites Only

The Family Educational Rights and Privacy Act of 1974 (FERPA) protects the student's educational record from disclosure to unauthorized individuals. As an admitted and enrolled student in this NCC Health Professions program, additional documentation is required to be submitted, including criminal background checks, health and vaccination/titer information, and drug screening results. While these items are not part of the student educational record, they are maintained as confidential by the program/school. Northampton Community College is required to share positive results of criminal background checks and drug screening with any affiliated institution used for clinical education in the Health Professions programs, as well as any pertinent health information requested by the clinical facilities.

peri	unent neatth i	mormation requeste	d by the clinical is	acinties.		
	I understand that the clinical affiliate requires that positive results of my background check(s) be shared with the following individuals: the VP Human Resources, Labor/Employment Counsel, VP Patient Care Services, and/or the manager(s) of the unit where the student is assigned for clinical.					
	I understand that any requested information will be released to the requestor according to the guideline outlined in the affiliation agreement between the college and the clinical affiliate.					
Stuc (Please	In connection with my admission and enrollment in an NCC Health Professions Program and my participation in the program's clinical training opportunities, I hereby authorize the College and its agen to release any and all information relevant to my criminal record, health information, and/or drug scree results to any authorized clinical site representative it deems appropriate in order to determine my suitability to be enrolled in the Health Professions Program and/or to be assigned to a clinical site selected by the College. A photocopy of this release will be sufficient to authorize the release of the information. Student Information: (Please print legibly) Student ID					
Stud	lent's Name	(Last)	(First)	(Middle)	(Previous)	
Add	ress	(Street)	(City)	(State)	(Zip)	
Prin	Primary Phone Number			Secondary Phone Number		
Sign	ature of Studen	t Authorizing Release		Date		

Health Professions Medical Marijuana Policy

In order to be transparent regarding the entire drug screening process and the use of Medical Marijuana, Northampton Community College recognizes our responsibility to fully inform students of NCC's policy at the time of acceptance. Please read the following policy carefully and acknowledge your understanding by signing and uploading this form to myRecordTracker.

The Pennsylvania Department of Health is currently implementing the Pennsylvania Medical Marijuana Program, a component of the Medical Marijuana Act (MMA) that was signed as <u>law</u> on April 17, 2016. This program provides access to medical marijuana for patients with serious medical conditions as defined by the Pennsylvania Department of Health.

At this time, the Federal government regulates drugs through the Controlled Substances Act, which does not recognize the difference between medical and recreational use of marijuana. Under Federal law, marijuana is a Schedule 1 controlled substance, meaning that it is considered to have no medical value. Medical practitioners may not prescribe marijuana for medical use under Federal law.

Students entering any Health ProfessionsProgram are required to have urine drug screenings upon admission to the clinical phase of the program and on a yearly basis while participating in clinical experiences. As per current policy, if the results are positive, the student will be dismissed from the program immediately and referred for appropriate counseling.

Students using medical marijuana will not be eligible for clinical, internship, or externship placement in any NCC Health Professions and Science Program, due to the current discrepancy between State and Federal law regarding Drug Free Work Place Act and the MMA. Businesses who are not in compliance with Federal law are at risk for criminal or civil charges; and additionally, may find issue with eligibility for Federal contracts and grants. Additionally, Pennsylvania's Medical Marijuana statute specifically provides that an employer does not have to accommodate an individual in a safety sensitive position if that person is under the influence of medical marijuana. Most positions involving direct patient care will be considered safety sensitive positions.

Students should also understand that under current Pennsylvania State Board law, many health professions licensing boards require drug screening at the time of application for licensure. Similarly, most health care employers will perform routine drug screening as a condition for employment, as these positions involve direct patient care, and are considered safety sensitive positions. **This discrepancy between Federal and State law allows our clinical partners to deny student placement for clinical experiences and the State of Pennsylvania to deny licensure.**

Due to current laws, NCC cannot provide admission to the clinical phase in any of our Health Professions and Science Programs and students who have been admitted and are later to be found positive for medical marijuana will be dismissed from the Program.

I hereby acknowledge that I have read and understand NCC's Health Professions Medical Marijuana Policy					
Student's Name (Please Print)					
	 Date				

ARE YOU AN EMPLOYEE OF A MAJOR HEALTH NETWORK?

This is a **question** on myRecordTracker, which requires you to fill in a **response**.

If you are employed by Lehigh Valley Health Network, St. Luke's University Health Network, Grand View Health, Geisinger, or any of their combined facilities or medical offices, please list the health network where you are employed.

If you do not work for a health network, please answer NO.

Thank you!

































BASIC LIFE SUPPORT FOR HEALTHCARE PROVIDERS (BLS)

Section L

Below you will find a listing of the current course offerings (*subject to change*) for BLS for Healthcare Providers and BLS for Healthcare Providers **Renewa**l so that you may plan to get your certification prior to the start of your class. The American Heart Association strongly promotes knowledge and proficiency in BLS and has developed instructional materials for this purpose. Use of these materials in an educated course does not represent course sponsorship by the American Heart Association, and any fees charged for such a course does not represent income to the Association.

To obtain a listing of the current offerings and/or to enroll in a course, please visit our website at https://northampton.edu/cpr.. Toward the bottom of the page, under View Featured Classed, click on Basic Life Support to view the current schedule of classes to choose the section that best accommodates your schedule. Please email healthcare@northampton.edu or call 610-332-6585 with any questions or for more information.

Campus locations and room numbers are indicated next to each class. Campus addresses are listed below:

FOWLER SOUTHSIDE CAMPUS

511 East Third Street, Third Floor Bethlehem, PA 18015

POCONO CAMPUS

2411 Route 715, Kapp Hall Tannersville, PA 18372

BASIC LIFE SUPPORT FOR HEALTHCARE PROVIDERS

Designed to provide a wide variety of healthcare professionals the ability to recognize several life-threatening emergencies, provide CPR, use of an AED and relieve choking in Adult, Child and Infant, in a safe, timely and effective manner.

Section	Date(s)	Day(s)	Hours	Campus	Room		
70	5/29/25	Thursday	9:00am-3:30pm	Fowler	348		
72	6/7/25	Saturday	9:00am-3:30pm	Fowler	348		
73	6/17/25	Tuesday	9:00am-3:30pm	Fowler	348		
74	6/28/25	Saturday	9:00am-3:30pm	Fowler	348		
75	7/7/25	Monday	9:00am-3:30pm	Fowler	348		
76	7/19/25	Saturday	9:00am-3:30pm	Fowler	348		
77	7/29/25	Tuesday	9:00am-3:30pm	Fowler	348		
78	8/16/25 Saturday		9:00am-3:30pm	Fowler	348		
79	79 8/19/25 Tuesday		9:00am-3:30pm	Fowler	348		
80	80 9/18/25 Thursday 9:00am-3		9:00am-3:30pm	Fowler	348		
Course: CPRFA500							

BASIC LIFE SUPPORT FOR HEALTHCARE PROVIDERS - RENEWAL

Designed to provide healthcare professionals the ability to review changes in basic life support and to renew their healthcare certification. Includes adult, child and infant. Prerequisite: Current BLS for HCP card must be presented to the Instructor the day of class.

Section	Date(s)	Day(s)	Hours	Campus	Room		
62	6/20/25	Friday	6:00pm-10:00pm	Fowler	348		
63	6/30/25	Monday	6:00pm-10:00pm	Pocono	KAPP 025		
64	7/12/25	Saturday	9:00am-1:00pm	Fowler	348		
65	8/4/25	Monday	6:00pm-10:00pm	Pocono	KAPP 025		
66	8/14/25	Thursday	9;00am-1:00pm	Fowler	348		
67	9/13/25 Saturday		9:00am-1:00pm	Fowler	348		
68 9/20/25 Saturday		9:00am-1:00pm	Pocono	KAPP 025			
Course: CP	Course: CPRFA501 Fee: \$100						

Nursing students will be fit-tested for N-95 masks in order to be able to get the best clinical opportunities available. Dates for fit testing are listed below. You will receive a Sign-Up Genius link later in the summer from Kim Berger, so be sure to watch for that email to come to your student email address.

FIT TESTING STEPS:

- 1. Complete OSHA Form.
- 2. Take OSHA Form to the appointment for your physical exam and have your medical provider complete the Medical Clearance Form.
- 3. Upload the Medical Clearance Form to the OSHA Medical Clearance Section on myRecordTracker®.
- 4. Be sure this is done at least **ONE WEEK** prior to your scheduled date for fit testing.
- 5. Do not eat, drink, or chew gum 15 minutes prior to your scheduled visit.
- 6. Men must be clean-shaven.
- 7. Once Fit Test is completed please upload the Fit Test Certificate to myRecordTracker®. (See Section N)

FIT TESTING DATES - BETHLEHEM *Dates will be offered prior to start of semester.					
DATE TIME LOCATION					
August – TBD	TBD	Bethlehem Campus <i>Room Location TBA</i>			
August – TBD	TBD	Bethlehem Campus Room Location TBA			

Plan to attend ONE of the above-listed sessions and mark your calendars accordingly.

*NOTE: You will receive a Sign-Up Genius email later this from Kim Berger to sign up for ONE of these sessions. Be sure to keep checking your student email account for this email.

OSHA INFOSHEET

Respirator Medical Evaluation Questionnaire

Respirators must be used in workplaces in which employees are exposed to hazardous airborne contaminants. When respiratory protection is required employers must have a respirator protection program as specified in OSHA's Respiratory Protection standard (29 CFR 1910.134). Before wearing a respirator, workers must first be medically evaluated using the mandatory medical questionnaire or an equivalent method. To facilitate these medical evaluations, this INFOSHEET includes the mandatory medical questionnaire to be used for these evaluations.

Medical Evaluation and Questionnaire Requirements

The requirements of the medical evaluation and for using the questionnaire are provided below:

- The employer must identify a physician or other licensed health care professional (PLHCP) to perform all medical evaluations using the medical questionnaire in Appendix C of the Respiratory Protection standard or a medical examination that obtains the same information. (See Paragraph (e)(2)(i).)
- The medical evaluation must obtain the information requested in Sections 1 and 2, Part A of Appendix C. The questions in Part B of Appendix C may be added at the discretion of the health care professional. (See Paragraph (e)(2)(ii).)
- The employer must ensure that a follow-up medical examination is provided for any employee who gives a positive response to any question among questions 1 through 8 in Part A Section 2, of Appendix C, or whose initial medical examination demonstrates the need for a follow-up medical examination. The employer must provide the employee with an opportunity to discuss the questionnaire and examination results with the PLHCP. (See Paragraph (e)(3)(i).)
- The medical questionnaire and examinations must be administered confidentially during the employee's normal working hours or at a time and place convenient to the employee and in a manner that ensures that he or she understands its content. The employer must not review the employee's responses, and the questionnaire must be provided directly to the PLHCP. (See Paragraph (e)(4)(i).)

Excerpt from Appendix C of 29 CFR 1910.134: OSHA Respirator Medical Evaluation Questionnaire

To the employer: Answers to questions in Section 1, and to question 9 in Section 2 of Part A, do not require a medical examination.

To the employee: Your employer must allow you to answer this questionnaire during normal working hours, or at a time and place that is convenient to you. To maintain your confidentiality, your employer or supervisor must not look at or review your answers, and your employer must tell you how to deliver or send this questionnaire to the health care professional who will review it.

Once filled out, this form must be given to the PLHCP. This form should **not** be submitted to OSHA.

	rt A Section 1. (Mandatory) The following information must be provided by every emplen selected to use any type of respirator (please print).	oyee wh	no has
1.	Today's date:		
2.	Your name:		
3.	Your age (to nearest year):		
4.	Sex: Male Female		
5.	Your height:ftin.		
6.	Your weight:lbs.		
7.	Your job title:		
8.	A phone number where you can be reached by the health care professional who reviews this questionnaire (include the Area Code):		
9.	The best time to phone you at this number:		
10.	Has your employer told you how to contact the health care professional who will review this questionnaire: O Yes O No		
11.	Check the type of respirator you will use (you can check more than one category):		
	a. N, R, or P disposable respirator (filter-mask, non-cartridge type only).		
	b. Other type (for example, half- or full-facepiece type, powered-air purifying, supplied-air, self-contained breathing apparatus).		
	Have you worn a respirator (circle one): Yes No If "yes," what type(s):		
	been selected to use any type of respirator (please circle "yes" or "no").	YES	NO
1.	Do you <i>currently</i> smoke tobacco, or have you smoked tobacco in the last month?	0	0
2.	Have you ever had any of the following conditions?		
	a. Seizures	0	0
	b. Diabetes (sugar disease)	0	0
	c. Allergic reactions that interfere with your breathing	0	0
	d. Claustrophobia (fear of closed-in places)	0 0 0	0
	e. Trouble smelling odors	0	0
3.	Have you ever had any of the following pulmonary or lung problems?		
	a. Asbestosis	0	0
	b. Asthma	0	0

			YES	NO
	e.	Swelling in your legs or feet (not caused by walking)	0	0
	f.	Heart arrhythmia (heart beating irregularly)	0	0
	g.	High blood pressure	0	0
	h.	Any other heart problem that you've been told about	0	0
6.	Ha	ve you ever had any of the following cardiovascular or heart symptoms?		
	a.	Frequent pain or tightness in your chest	0	0
	b.	Pain or tightness in your chest during physical activity	0	0
	C.	Pain or tightness in your chest that interferes with your job	0	0
	d.	In the past two years, have you noticed your heart skipping or missing a beat	0	0
	e.	Heartburn or indigestion that is not related to eating	0	0
	f.	Any other symptoms that you think may be related to heart or circulation problems	0	0
7.	Do	you currently take medication for any of the following problems?		
	a.	Breathing or lung problems	0	0
	b.	Heart trouble	0	0
	C.	Blood pressure	0	0
	d.	Seizures	0	0
8.	-	ou've used a respirator, have you <i>ever had</i> any of the following problems? you've never used a respirator, check the following space and go to question 9.)	0	0
	a.	Eye irritation	0	0
	b.	Skin allergies or rashes	0	0
	C.	Anxiety	0	0
	d.	General weakness or fatigue	0	0
	e.	Any other problem that interferes with your use of a respirator	0	0
9.		ould you like to talk to the health care professional who will review squestionnaire about your answers to this questionnaire?		
full	-face	ons 10 to 15 below must be answered by every employee who has been selected to epiece respirator or a self-contained breathing apparatus (SCBA). For employees which does not expirators, answering these questions is voluntary.		
10.	Ha	ve you ever lost vision in either eye (temporarily or permanently)?	0	0
11.	Do	you currently have any of the following vision problems?	0	0
	a.	Wear contact lenses	0	0 0 0
	b.	Wear glasses	0	0
	C.	Color blind	0	0
	d.	Any other eye or vision problem	0	0

			YES	NO
12	2. Ha	ve you ever had an injury to your ears, including a broken eardrum?	0	0
13	B. Do	you currently have any of the following hearing problems?	0	0
	a.	Difficulty hearing	0	0
	b.	Wear a hearing aid	0	0
	C.	Any other hearing or ear problem	0	0
14	I. На	ve you <i>ever had</i> a back injury?	0	0
15	i. Do	you currently have any of the following musculoskeletal problems?	0	0
	a.	Weakness in any of your arms, hands, legs, or feet	0	0
	b.	Back pain	0	0
	C.	Difficulty fully moving your arms and legs	0	0
	d.	Pain and stiffness when you lean forward or backward at the waist	0	0
	e.	Difficulty fully moving your head up or down	0	0
	f.	Difficulty fully moving your head side to side	0	0
	g.	Difficulty bending at your knees	0	0
	h.	Difficulty squatting to the ground	0	0
	i.	Climbing a flight of stairs or a ladder carrying more than 25 lbs.	0	0
	j.	Any other muscle or skeletal problem that interferes with using a respirator	0	0

This infosheet does not include the questions in Part B because they are not mandatory; rather, they may be added to the questionnaire at the discretion of the health care professional who will review the questionnaire.

OSHA Educational Materials

OSHA has an extensive publications program. For a listing of free items, visit OSHA's web site at www.osha.gov/publications or contact the OSHA Publications Office, U.S. Department of

Labor, 200 Constitution Avenue, N.W., N-3101, Washington, DC 20210. Telephone (202) 693-1888 or fax to (202) 693-2498.

Contacting OSHA

To report an emergency, file a complaint or seek OSHA advice, assistance or products, call (800) 321-OSHA (6742) or contact your nearest OSHA regional, area, or State Plan office; TTY: 1-877-889-5627.

This InfoSheet is not a standard or regulation, and it creates no new legal obligations. It contains recommendations as well as descriptions of mandatory safety and health standards. The recommendations are advisory in nature, informational in content, and are intended to assist employers in providing a safe and healthful workplace. The *Occupational Safety and Health Act* requires employers to comply with safety and health standards and regulations promulgated by OSHA or by a state with an OSHA-approved state plan. In addition, the Act's General Duty Clause, Section 5(a)(1), requires employers to provide their employees with a workplace free from recognized hazards likely to cause death or serious physical harm.







FIT TEST MEDICAL CLEARANCE

OSHA Form Review

Health Professions Programs

N	ame:	Last		First	Middle	
DOB:			Ç	Stude	ent ID:	
		Program of Study			Program of Study	
		Dental Hygiene			Nursing	
		Diagnostic Medical Sonography			Radiography	
		Funeral Service Education			Respiratory Care	
		Medical Assistant			Health Professions Instructor	
I hereby certify that I have reviewed the attached OSHA Form for the above-named individual, and this individual is medically cleared to be fit tested for a N95 respiratory factors. To be completed by medical provider:						
F	lease	e print, type, or stamp:				
N	Name of Licensed Provider:					
A	Address:					
F	hone	:				
S	ignat	ure of Licensed Provider:			Date:	

Once you have been fit tested, upload your fit test certificate to $myRecordTracker^{\text{(B)}}$ indicating which N95 face mask you were fitted with.




IORTHAMPTON OMMUNITY COLLEGE	Respiratory	Fit Test Da	te:
me:		ID	¥
npany:	Northampton Communit	v College	
s successfully fit tested in:	Noi thampton communit	y conege	
Manufacturer:	Model:	0	OLDE /ONDE
<u> </u>	8200/07023	Standard	QLFT/QNFT
Manufacturer: 3M Aura	9205+	Standard	QLFT/QNF
Manufacturer: Dasheng	Model: DTC3W	Standard	QLFT/QNF
Manufacturer:	Model:	- Bulliaura	Q21 1/Q111
□ Envo	envo® mask	Standard	QLFT/QNF
Manufacturer:	Model:		<u> </u>
□ Halyard	46827	Small	QLFT/QNF
Manufacturer:	Model:		
□ Kimtech	Pouch 53358	Standard	QLFT/QNF
Manufacturer:	Model:	0 11	OLDE /ONE
<u> </u>	9500-N95S	Small	QLFT/QNF
Manufacturer: Moldex	Model: 1511 N95S	Small	QLFT/QNF
— Manufacturer:	1311 N 933	Siliali	QLF I / QIVI
□ Moldex	1510 N95XS	Extra Small	QLFT/QNF
Manufacturer:	Model:		
<u> </u>			QLFT/QNF
Tester Signature:			
	l at least annually, as well as if you		

HEALTH INSURANCE REQUIREMENTS

- Students are required to provide proof of valid health insurance for the duration of the program. Please upload the **front and back** of your health insurance card to myRecordTracker.
- Your name must be listed on the insurance card to prove validity, either as primary insured or as a
 dependent. If it is not, you may be asked for a letter from your insurance carrier providing proof of
 coverage under your name.
- If your insurance changes during the course of the program, it is your responsibility to inform the Credentialing Coordinator and upload the front and back of the new insurance card.

Sample Insurance Card Front ↓ Back ↓





STUDENT HEALTH REQUIREMENTS AND HEALTH FORM

Section P

Attached is the NCC health form that must be completed and **uploaded** to myRecordTracker[®]. All health-related information must be uploaded by the due date given in order to continue in the program. **Failure to upload all of the required information by the due date will result in dismissal from the program.**

The Health and Wellness Center at Northampton Community College is operated by St. Luke's University Health Network, Bethlehem, PA. Physical examinations and some of the required immunizations may be obtained at the Health and Wellness Center. Please call 610-861-5365 for more information or to schedule an appointment. You may also contact St. Luke's Urgent Care Center, 153 Brodhead Road, Bethlehem, PA, 610-954-3220, to make an appointment for health services if you do not have your own family physician.

Health insurance is **required** for all Health Professions Programs and must be maintained throughout the duration of the Program. It is the student's responsibility to upload a copy of the front and back of the new insurance card immediately.

The checklist below provides an overview of what must be completed on the Health Form. Please be sure to check form BEFORE leaving Medical Provider's Office to ensure all items are completed.

Ouestions concerning health requirements should be directed to the NCC Health Center at 610-861-5365.

Que	Questions concerning nearth requirements should be uncerted to the Neo freatth center at 010 001 5505.				
PAGI	E 1 - Student Information (to be complete	d by student)			
	Personal Information	 Student to complete <u>and sign</u> first page of health form 			
	Health Insurance	• Students must have personal health insurance			
	Health msurance	 Complete health insurance section on first page 			
PAGI	E 2 - Physical (to be completed by physicia	n)			
	Physical Performed by Medical Provider	 Bring health form and OSHA form to scheduled appointment Medical provider MUST clear student for N95 fit testing Be sure provider initials all boxes on Page 2 of Health Form and also signs form 			
PAGI	E 3 - Immunizations, Vaccinations, and T	iters (Bloodwork)			
	Varicella	 Must show proof of two Varicella vaccinations – OR – Titer to prove immunity Proof of disease is NOT acceptable 			
	MMR	 Must provide proof of two MMR vaccinations – OR – Titer to prove immunity 			
	Hepatitis B	 Must provide proof of three Hepatitis B vaccinations 			
	Hepatitis B Surface Antibody – QUANTITATIVE Titer *** REQUIRED ***	 All students are required to obtain Hep B Surface Antibody in addition to Hep B vaccination dates to show immunity level Should be done now in case further vaccinations are necessary 			
	Hepatitis B Booster or Repeat Series	• Start immediately <u>ONLY</u> if antibody titer shows no (repeat all 3 doses) or low (get booster dose) immunity.			
	TDAP	 Proof of TDAP dated within 10 years 			
	Influenza Vaccination (Seasonal)	 Required for all classes 			
	COVID-19 Vaccination	 Must provide proof of COVID-19 vaccination(s) as mandated and boosters warranted (see myRecordTracker instructions) 			
PAGI	E 4 - TB Testing (to be completed by physic	cian or clinical staff)			
	Step #1 TB Test Results (must be within 12 months of clinical)	 1st TB test must be administered, and results documented 48-72 hours later 			
Step #2 TB Test Results (must be within 3 months of clinical)		 One week after 1st test is read, have second test administered, and results documented 48-72 hours later 			
	 IMPORTANT NOTE REGARDING TB TESTING: QuantiFERON blood testing may be administered in place of the two-step TB testing. QuantiFERON or chest x-ray must be performed in the event of any positive results from the skin testing. 				



NCC Health & Wellness Center

Main Campus ♦ College Center ♦ Room 120 3835 Green Pond Road ♦ Bethlehem, PA 18020 Phone: 610-861-5365 ♦ Fax: 610-861-4545

IMPORTANT: STUDENTS MUST OBTAIN ORDERS FROM THE HEALTH CENTER OR THEIR MEDICAL PROVIDER BEFORE GOING FOR LAB TESTING.

NCC Health & Wellness Center Physical Exam and Health Requirement Options				
Physical Exams	\$25.00 (by appointment only at the Health & Wellness Center)	\$50.00 (at St. Luke's North*)		

Required Vaccines/Titers						
IMMUNIZATION	VACCINE PRICES	TITER PRICES				
	Available at both the Health & Wellness Center and St. Luke's North*	Prices apply if paid at time of service				
Hepatitis B (per dose)	\$50.00 (3 doses needed for series)	\$29.15				
Hepatitis B Surface Antibody		\$29.15				
Hepatitis C Antibody with Reflex		\$20.00 (Price will be higher if Antibody is positive)				
Meningitis (Menactra)	\$135.00					
MMR (per dose)	\$85.00 (2 doses needed)	Measles \$26.82 Mumps \$35.64 Rubella \$26.82				
Tetanus (Tdap)	\$40.00 (includes pertussis)					
Tuberculin Skin Test (PPD)	\$15.00 (per test)	QuantiFERON Gold® \$80.00				
Varicella (per dose)	\$150.00 (2 doses needed)	\$27.36				
Venipuncture –		\$4.50 (One-time draw charge)				

^{*} St. Luke's North may also charge an administration fee.

Dental Hygiene
Medical Assistant
Nursing
Radiography
Respiratory Care
Sonography



HEALTH FORM

SELECTIVE ADMISSION PROGRAMS

For questions about health requirements, please contact:

Health and Wellness Center

Northampton Community College

College Center, Room 120 3835 Green Pond Road Bethlehem, PA 18020

Phone: 610-861-5365

Student Name:			First Mid	Student ID #:		
			First Mid			
nome nauress.				dender. Maie Female Other		
City/State/Zip:				Preferred: He/Him She/Her They/Them		
Home Phone:				Cell Phone:		
Email Address:				Date of Birth:		
Program/Major:				On Campus Housing: Yes No		
Semester:			Campus:			
. EMERGENCY N	OTIFICATION					
Name of Contac	t:			Relationship:		
Home Address:						
Home Address:				City/State/ Zip:		
Primary Phone:				Alternate Phone:		
Primary Phone:	ORY – Please ar	ıswer yes	or no to all questions a			
Primary Phone: . MEDICAL HIST	ORY – Please ar	ıswer yes		Alternate Phone:		
Primary Phone:	ORY – Please ar	ıswer yes	or no to all questions a	Alternate Phone:		
Primary Phone: MEDICAL HIST Allergies	ORY – Please ar	ıswer yes	or no to all questions a	Alternate Phone:		
Primary Phone: MEDICAL HIST Allergies Asthma	ORY – Please ar	ıswer yes	or no to all questions a	Alternate Phone:		
Primary Phone: MEDICAL HIST Allergies Asthma Cardiac	ORY – Please ar	ıswer yes	or no to all questions a	Alternate Phone:		
Primary Phone: MEDICAL HIST Allergies Asthma Cardiac Chemical Depend	ORY – Please ar	ıswer yes	or no to all questions a	Alternate Phone:		
Primary Phone: MEDICAL HIST Allergies Asthma Cardiac Chemical Depend Drugs	ORY – Please ar	ıswer yes	or no to all questions a	Alternate Phone:		
Allergies Asthma Cardiac Chemical Depend Drugs Alcohol Diabetes Mellitus Gastrointestinal I	ORY – Please ar	ıswer yes	or no to all questions a	Alternate Phone:		
Allergies Asthma Cardiac Chemical Depend Drugs Alcohol Diabetes Mellitus Gastrointestinal I Hearing Disorder	ORY – Please ar	ıswer yes	or no to all questions a	Alternate Phone:		
Primary Phone: MEDICAL HIST Allergies Asthma Cardiac Chemical Depend Drugs Alcohol Diabetes Mellitus Gastrointestinal I Hearing Disorder Hypertension	ORY – Please ar	ıswer yes	or no to all questions a	Alternate Phone:		
Primary Phone: MEDICAL HIST Allergies Asthma Cardiac Chemical Depend Drugs Alcohol Diabetes Mellitus Gastrointestinal I Hearing Disorder Hypertension Neuromuscular	ORY – Please ar	ıswer yes	or no to all questions a	Alternate Phone:		
Primary Phone: MEDICAL HIST Allergies Asthma Cardiac Chemical Depend Drugs Alcohol Diabetes Mellitus Gastrointestinal I Hearing Disorder Hypertension Neuromuscular Orthopedic Condi	ORY – Please ar	ıswer yes	or no to all questions a	Alternate Phone:		
Allergies Asthma Cardiac Chemical Depend Drugs Alcohol Diabetes Mellitus Gastrointestinal I Hearing Disorder Hypertension Neuromuscular Orthopedic Condi	ORY – Please ar	ıswer yes	or no to all questions a	Alternate Phone:		
Allergies Asthma Cardiac Chemical Depend Drugs Alcohol Diabetes Mellitus Gastrointestinal I Hearing Disorder Hypertension Neuromuscular Orthopedic Condi	ORY – Please ar	ıswer yes	or no to all questions a	Alternate Phone:		
Allergies Asthma Cardiac Chemical Depend Drugs Alcohol Diabetes Mellitus Gastrointestinal I Hearing Disorder Hypertension Neuromuscular Orthopedic Condi	ORY – Please ar	ıswer yes	or no to all questions a	Alternate Phone:		

back) to myRecordTracker®. Student is required to have valid health insurance for the duration of the program and must notify the Program Director and the Health and Wellness Center of any change in health insurance which occurs during the program and upload a copy of the new insurance card.

If the above-named emergency contact cannot be reached at the time of an emergency, the College is authorized to send the above-named student to the nearest hospital and/or to administer necessary emergency care. In addition, I authorize the release of information regarding my health/medical status to the Program Director and appropriate designee(s), to the Northampton Community College Health and Wellness Center, to the appropriate health care agency in which I am completing clinical requirements, and/or to the above-named emergency contact.

Student signature	(D	/C	: f d 10 .	
Sinaeni Sianainre	rPareni	/Guaraian i	i unaer i 8	vearsoi aaei

PART II-REPORT OF MEDICAL EXAMINATION

A physical examination completed **within 6 months of the start of the clinical experience** by a licensed medical provider (MD, DO, CRNP, or PA-C) is **required** prior to entry into clinical practice. Clinical work is **PROHIBITED** until the required medical forms are uploaded and verified.

Name:			Stude	ent ID: DOB:	DOB:	
Height	Weight_		Blood	Pressure Pulse	Pulse	
I. Vision	Uncorrected Corrected					
II. Clinical Ex	xamination: Describe details o	of abnormaliti	es D a	te of Examination:		
		Normal	Abnormal	Comments		
Skin						
Head and	scalp					
Eyes						
Ears/Hear						
	ose, Throat					
Neck						
Heart						
Lungs						
Abdomen						
Genitourii						
Musculosl						
Neurologi						
Psychiatri						
Exposure	to Hepatitis A, B, or C			If positive for exposure, please submit tite	ers.	
Allergies						
Medication	ns taken on a regular basis					
IMDOD	TANT I ICENSED DDOW	IDED DIEA	CE INITIAL 7	TO CERTIFY THE FOLLOWING:	INITIALS	
	at the applicant is free from o	•			HHITILS	
I certify th performin please not	at the applicant has no medic	cal conditions te job. (If the a tion below.)	or restriction	s which will prevent the applicant from restrictions that require accommodation,		
Comments						
Please prin	nt, type or stamp:					
Name of L	icensed Provider					
Address:						
Signature of	of Licensed Provider			Date		

CLINICAL REQUIREMENTS

To meet the requirements set forth by NCC, Clinical Sites and OSHA, you will need to obtain and upload to myRecordTracker® documentation for the following immunizations and tests before beginning your experience at Clinical Sites.

IMMUNIZATIONS (Vaccinations)

All students are required to UPLOAD **immunization records** to myRecordTracker® for the following:

- ➤ **Varicella** (Chickenpox) 2 doses after age 12 months
- MMR* 1st dose after age 12 months, and 2nd dose after age 4 years
- **▶ Hepatitis B** 3 doses
- TDAP Tetanus Diphtheria Acellular Pertussis (Dated within 10 years)
- ► **Influenza** Current Season (Required if participating September April)

HEPATITIS B SURFACE ANTIBODY, QUANTITATIVE TITER

- All Students are required to obtain the Hepatitis B Surface Antibody, QUANTITATIVE Titer to determine immunity status and UPLOAD the lab report to myRecordTracker®.
- > Titer results must be dated within the past three years.

HEPATITIS B REPEAT SERIES OR BOOSTER (Required if titer shows no or low immunity)

- If the Hepatitis B Surface Antibody, Quantitative Titer shows no immunity, the repeat series of three doses should be started immediately.
- If the titer shows low immunity, a booster dose should be given immediately. The repeat titer should be given one month after the booster or last dose.
- Any repeat doses, booster, and titer reports must be uploaded to myRecordTracker® each time they are received.

COVID-19 VACCINATION AND BOOSTER RECORDS

- ➤ COVID-19 Vaccinations are required by major healthcare networks to protect yourself and others while working in healthcare. Please upload proof of full vaccination (one dose of J & J, or two doses of the Pfizer or Moderna vaccines). You will be required to provide a copy of your COVID-19 vaccination card to your internship/externship site.
- > If you have received a COVID-19 booster, please provide proof, although not mandatory at this time.

TITERS (Bloodwork)

- ➤ **If immunization records are not available,** students are required to obtain titers to determine immunity status for the above listed requirements. **All titer results must be dated within three years.**
- Documentation of the Chickenpox disease is not considered acceptable for immunity, and a titer must be drawn.

SUPPORTING DOCUMENTATION OPTIONS

- Immunization records can include your childhood and/or school immunization records or a printout from your medical provider.
- Lab reports must contain titer results **dated within the past three years** showing level of immunity.

	TUBERCULOSIS SCREENING REQUIREMENTS					
In order for any student to observe in any area of the Clinical Site, Tuberculosis screening must be administered and documented and may be obtained by skin testing or blood test. Two TB skin tests are required within 12 months, the most recent within 3 months, of the start of your Clinical Experience . A QuantiFERON-TB Gold blood test may be administered within 3 months of the start of your Clinical Experience , in lieu of the two TB skin tests. Document the results below and/or upload relevant documentation . ***If results are positive (greater than 10mm induration), or if there is any history of a previous positive						
	TB test, either the QuantiFERON-TB Gold blood test or chest x-ray <u>must</u> be performed.					
	Two TB Skin Test Clinical experience		months	, the most recent within 3	B months , of the start of the	
	STEP 1	Date	Arm	Results (mm)	Signature	
	Administered					
	Results Read			□ (+) □ (-)mm		
				*** AND ***		
	STEP 2	Date	Arm	Results (mm)	Signature	
	Administered					
	Results Read			□ (+) □ (-)mm		
NOT offic						
Ple	Please print, type or stamp:					
Nai	Name of Licensed Provider					
Ado	Address:					
Sign	Signature of Licensed Provider Date					

Student ID #_____

Name:____

NURS - 03.21.2025

Last

First

Middle

URINE DRUG SCREENING REQUIREMENTS

Nursing programs at NCC are affiliated with healthcare providers throughout the region. A number of these hospitals now require students participating in clinical education at their site to have a 11-panel drug screen completed prior to attending clinical.

When and where do I go for my drug screen?

Do not do now! You will receive an email from **Sign-Up Genius** that contains an invitation to select an appointment time to have your drug screen done. St. Luke's Hospital Occupational Medicine is our preferred provider for urine drug screens. The test will be performed at both the NCC Bethlehem and Pocono campuses; dates to be determined.

You will be expected to report to the Health Center or noted area at your designated time. It is important that you report on time to allow St. Luke's to service you and fellow students most efficiently and to avoid wasting your time and theirs. The program director will communicate with the Health Center staff to ensure that all students are compliant with the requirement and all student results are negative.

What is the cost of the test?

The cost is \$34.00, payable in cash or by check to St. Luke's Hospital, on the day your test is scheduled.

What if my drug screen is positive?

Students will only be permitted to attend clinical education if they have a negative drug screen. Any student with a positive screen will be withdrawn from the program.

What if I have a Medical Marijuana Card?

Northampton Community College follows Pennsylvania State and Federal laws and guidelines about the use of medical marijuana. Please read the following NCC Health Professions Medical Marijuana Policy and signify your understanding of this policy by signing the document and uploading the signed form to myRecordTracker.

A **mandatory** Hospital Orientation and Paperwork Seminar will be held for all incoming nursing students. This seminar will review details needed to successfully attend clinical experiences in all nursing courses. Information regarding clinical schedules, clinical facilities, and clinical expectations will be discussed. Required hospital paperwork will be completed at this time. Attendance at **one s**eminar is required before you can be assigned to a clinical group. Failure to attend this seminar will result in program dismissal.

Please bring at least 2 ink pens with you to complete the paperwork. Thank you!

RN Hospital Orientation Session Options (pick one date only)				
DATE TIME LOCATION				
Monday, July 21st	9:30 a.m. to 12:30 p.m.	Pocono Campus Keystone 202 A/B		
Tuesday, July 22 nd	9:30 a.m. to 12:30 p.m.	Bethlehem Campus Penn Hall, Room 208		

PN Hospital Orientation Session Options (pick one date only)				
DATE	LOCATION			
Monday, July 21st	1:00 p.m. to 4:00 p.m.	Pocono Campus Keystone 202 A/B		
Tuesday, July 22 nd	1:00 p.m. to 4:00 p.m.	Bethlehem Campus Penn Hall, Room 208		

Please have the following information available:

- Make and model of your car
- License plate number

Plan to attend ONE of the above-listed sessions and mark your calendars accordingly. No registration is required.

Northampton Community College Student Nursing Uniforms

Students should purchase uniforms at MP Outfitters or Pocono Scrubs. They have the uniforms and logo required for the Nursing Program. It is recommended that you purchase one or two uniform tops and pants and one jacket. The uniform top and pants are blue; the jacket is white.

There are two ways to order at MP Outfitters:

- 1. Go to the MP Outfitters website: **www.mp-outfitters.com**.
- 2. Order on-line by following these directions:
 - Click on "Shop Group Store"
 - Create Account. Group Password is: nccnursing
 - You will be on the Northampton Community College Student Nurse site
 - Click to see the items for "NCC Nursing"
 - Order your uniform(s)
 - Pricing is on-line

Pocono Scrubs ordering must be done in person at their store in Stroudsburg.

It is important to purchase your uniform by **May 26, 2025,** in order to have it for the first day of classes that start Saturday, August 23, 2025. **Uniforms take time to process**.

LEHIGH VALLEY

MP Outfitters - Allentown

2733 W. Emmaus Ave. Allentown, PA 18103 610-797-6900

MP Outfitters - Easton

305 Village @ Stones Crossing Road Easton, PA 18045 610-797-6900

MONROE COUNTY

Pocono Scrubs LLC

1545 N. 9th Street #130 Stroudsburg, PA 18360 570-420-1212

Hours: M-F 10am-6pm

SAT 10am-5pm SUN Closed



MYRECORDTRACKER

STUDENT GUIDE

IMPORTANT NOTICE

- Although you should begin obtaining all of your requirements immediately, you will not be able to upload them until you have received an email from myRecordTracker@VerticalScreen.com with instructions on creating your account, which may take three to four weeks from notice of your acceptance.
- Please check your <u>spam</u> folder if you do not receive the email within this timeframe.
- ◆ Use 1/1/2099 when prompted for an expiration date.
- If you are a student in a Health Professions Program and living in the Residence Halls, you will be required to use both your NCC Student email address and a personal email address in order to create TWO separate myRecordTracker accounts.
- If you have questions regarding the email accounts, please contact the NCC Technology Services HelpDesk at 610-861-5413 or helpdesk@northampton.edu.

EMPOWERED BY VERTICAL SCREEN

Proprietary information. Property of Certiphi Screening, Inc.

This confidential information is not to be shared with any party outside of your department/company without the written consent of Certiphi Screening, Inc.



WELCOME

This guide will provide you with clear, concise step-by-step instructions for accessing myRecordTracker to upload and share documentation pertaining to your student requirements. If you have questions about myRecordTracker, please contact Certiphi Screening's Applicant Services team at 800-735-2660, ext. 2006 or myrecordtracker@verticalscreen.com.

STEP 1: EMAIL NOTIFICATION

You will receive an email notification from myrecordtracker@verticalscreen.com with important instructions on how to access and create a myRecordTracker account. The following is a sample email that you will receive to initiate the record fulfillment process.

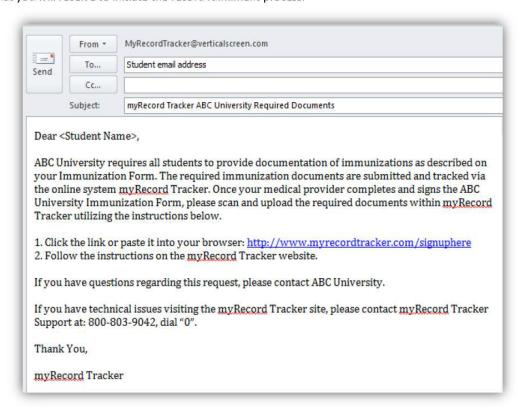


Figure 1: Sample email from school

NOTE: In order for you to receive the invitation email from myRecordTracker, the school must have uploaded your contact information into the myRecordTracker system. If you are expecting an invitation email to myRecordTracker, but you have not received one, contact the school.



The myRecordTracker invitation email will prompt you to use the link provided to create a myRecordTracker account. Once you create an account, you can begin fulfilling the program requirements.

NOTE: Please do not share the URL included in the invitation email. The URL is only available for one-time use to set up your profile and is unique to your particular profile and requirements.

STEP 2: ACCESSING MYRECORDTRACKER

Once your myRecordTracker account is created, you can log in to gain access to your account by visiting www.myrecordtracker.com and entering your username, password and PIN.



Figure 2: The myRecordTracker login screen



How to Complete Your myRecordTracker Requirements

Each requirement within your myRecordTracker profile requires a response in the student input section. If a document is required, please provide a completed copy of the document. If a question is asked, please respond to the question asked. Once a requirement is met, you will see "Pending Approval" appear in the status column. Once the requirement is approved, the requirement status will show as "completed". * It is necessary that all requirements are completed by the **due date** indicated within the profile.

A required document may be provided in two ways.

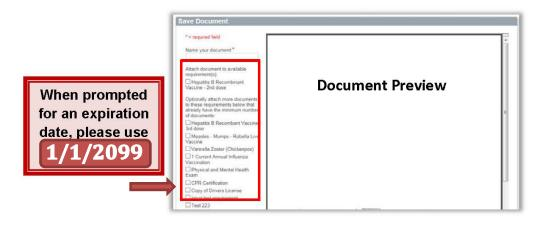
- A scanned copy can be uploaded directly to your myRecordTracker account by clicking the "UPLOAD" button below.
- If you are unable to upload, the document can also be faxed or mailed to Certiphi Screening. Please click the "FAX/MAIL" button below to generate a cover sheet to include when faxing/mailing document(s).



If applicable, the opportunity also exists to attach a single document to multiple requirements. If you choose to upload your document, you will be directed to the Upload Document section of the website (shown below) .This will allow you to select and submit the necessary document:



Once submitted, you will be given the opportunity to review the document that was uploaded, along with naming the document on the myRecordTracker website. This section will indicate which unfulfilled requirement(s) are left. You can decide to attach your document to multiple requirements or just one requirement by checking the box to the left of the unfulfilled requirement.



120214

PROPRIETARY & CONFIDENTIAL

251 VETERANS WAY

WARMINSTER, PA 18974

P 888.260.1370

F 215.396.1124

ERTIPHI.COM

Recorded PowerPoints and a more detailed Student User Guide can be found on the Health Professions Resource Website at:

https://www.northampton.edu/education-and-training/programs/health-professions-resources.html